

User's Manual



Eva's Tree House & Vet Center



© 2015 VTech Printed in China 91-003079-007 (§)

Dear Parent,

Welcome to the world of **Flipsies**[™]! We're so glad you and your little one are able to dream with us and experience everything the **Flipsies**[™] have to offer! These dolls were designed to offer an engaging two-in-one experience with endless ways to play and dream.

The Flipsies™ are collectible dolls and playsets (each sold separately) that come to life with MagicPoint™ technology. Each doll is programmed with special phrases that bring out each Flipsies™ doll's personality and reacts to the MagicPoint™ on the playsets. Each set also transforms to a completely different toy allowing children to live out their dreams and engage in imaginative role play.

Let your dreams shine with Flipsies™!

sincerely,

Your friends at VTech®


For more **Flipsies**™ fun go to flipsies.com to learn all about the **Flipsies**™, play games, do fun activities, watch videos and more!

To learn more about **VTech®** toys, visit vtechkids.com

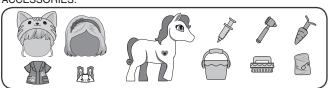
INTRODUCTION

Hooray! Thanks for purchasing the Flipsies™ Eva's Tree House & Vet Center!

Let your dreams shine with Flipsies™ Eva's Tree House & Vet Center! This 2-in-1 playset transforms from a tree house into a vet center so she can live out her dream of being a veterinarian.



ACCESSORIES:



INCLUDED IN THIS PACKAGE

- One Flipsies™ Eva doll
- One Flipsies[™] Tree House and Vet Center
- Accessories: 2 wigs, 2 outfits, 7 play pieces
- User's manual

WARNING:

All packing materials, such as tape, plastic sheets, packaging locks and tags are not part of this toy, and should be discarded for your child's safety.

ATTENTION

Pour la sécurité de votre enfant, débarrassez-vous de tous les produits d'emballage tels que rubans adhésifs, feuilles de plastique, attaches et étiquettes. Ils ne font pas partie du jouet.

NOTE:

Please keep this user's manual as it contains important information.

MARNING: CHOKING HAZARD—small parts. Not for children under 3 yrs.

ATTENTION:

Danger d'étouffement — petits éléments. Ne convient pas aux enfants de moins de 3 ans.

Unlock the packaging locks:



- Rotate the packaging locks 90 degrees counter-clockwise.
- 2 Pull out the packaging locks.

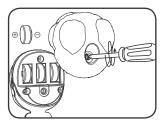


- 1 Turn the packaging lock counter-clockwise several times.
- 2 Pull out and discard the packaging lock.

GETTING STARTED

BATTERY INSTALLATION

- Locate the battery cover on the back of the doll's head. Use a screwdriver to loosen the screw.
- Install 3 new button cell batteries (LR44) following the diagram inside the battery box. (The use of new alkaline batteries is recommended for maximum performance.)



3. Replace the battery cover and tighten the screw to secure.

BATTERY NOTICE

- · Use three LR44 alkaline button cell batteries only for this toy.
- The button cell batteries used with this product should be kept away from small children who might still put things in their mouths. If the button cell batteries are swallowed, consult a doctor immediately.
- Insert the button cell batteries with the correct polarity.
- Do not use damaged button cell batteries.
- Do not short-circuit the button cell battery terminals.
- Remove exhausted button cell batteries from the product.
- Remove button cell batteries during long periods of non-use.
- Do not dispose of button cell batteries in fire.
- Do not charge non-rechargeable button cell batteries.
- Remove rechargeable batteries from the toy before charging.
- Rechargeable batteries are only to be charged under adult supervision.
- Do not mix old and new batteries.
- Do not mix batteries of different types: alkaline, standard (carbon-zinc) or rechargeable (nickel-cadmium).

PRODUCT FEATURES

LIGHT-UP CHARM

Press the **LIGHT-UP CHARM** located on Eva's necklace to hear her introduce herself with fun phrases. The **LIGHT-UP CHARM** will flash with the sounds



AUTOMATIC SHUT-OFF

To preserve battery life, the **Flipsies™** doll will automatically power down after one minute of no input. The doll can be turned on again by pressing the **LIGHT-UP CHARM** or placing it on a **MagicPoint™** location.

Note: The light-up charm button will flash and the unit will turn off automatically when the batteries are very low.

Tree House Mode

 Place Eva on the MagicPoint™ in the tree house or on the grass in front of the tree house to see the charm flash and to hear fun phrases and sounds.



 Press the TELESCOPE while Eva is on the tree house MagicPoint™ to hear a fun sound



 Press the WATER PUMP while Eva is on the MagicPoint™ in front of the tree house to hear a fun sound.



Vet Center Mode

 Place Eva on the MagicPoint™ in the vet center to see the charm flash and to hear fun phrases and sounds.



 Press the HEART MONITOR BUTTON or pull the X-RAY LEVER to hear a fun sound when the doll is on the MagicPoint™ in the vet center.





HOW TO TRANSFORM FROM TREE HOUSE TO VET CENTER:

1. Tree house mode.



2. Open the tree house to transform into the vet center.



Note: To change the vet center back into the tree house, reverse the order of the steps above.

CARE & MAINTENANCE

- 1. Keep the unit clean by wiping it with a slightly damp cloth.
- Keep the unit out of direct sunlight and away from any direct heat source.
- 3. Remove the batteries when the unit is not in use for an extended period of time.
- Do not drop the unit on hard surfaces and do not expose the unit to moisture or water.

TROUBLESHOOTING

If for some reason the unit stops working or malfunctions while playing with the $MagicPoint^{TM}$ playset, please remove the doll from the playset and place the doll back onto the $MagicPoint^{TM}$.

If the unit still does not function, or if for some reason the unit stops working or malfunctions on its own, please follow these steps:

- 1. Interrupt the power supply by removing the batteries.
- Let the doll stand for a few minutes, then replace the batteries. The unit should now be ready to play again.
- 3. If the product still does not work, replace with a new set of batteries. If the problem persists, please call our Consumer Services Department at 1-800-521-2010 in the U.S. or 1-877-352-8697 in Canada, and a service representative will be happy to help you.

NOTE:

This equipment has been tested and found to comply with the limits for a Class B digital device, pursuant to Part 15 of the FCC Rules. These limits are designed to provide reasonable protection against harmful interference in a residential installation. This equipment generates, uses and can radiate radio frequency energy and, if not installed and used in accordance with the instructions, may cause harmful interference to radio communications. However, there is no

guarantee that interference will not occur in a particular installation. If this equipment does cause harmful interference to radio or television reception, which can be determined by turning the equipment off and on, the user is encouraged to try to correct the interference by one or more of the following measures:

- · Reorient or relocate the receiving antenna.
- Increase the separation between the equipment and receiver.
- Connect the equipment into an outlet on a circuit different from that to which the receiver is connected.
- Consult the dealer or an experienced radio/TV technician for help.

Caution: Changes or modifications not expressly approved by the party responsible for compliance could void the user's authority to operate the equipment.

IMPORTANT NOTE:

Creating and developing VTech® products is accompanied by a responsibility that we at VTech® take very seriously. We make every effort to ensure the accuracy of the information which forms the value of our products. However, errors sometimes can occur. It is important for you to know that we stand behind our products and encourage you to call our Consumer Services Department at 1-800-521-2010 in the U.S., or 1-877-352-8697 in Canada with any problems and/or suggestions that you might have. A service representative will be happy to help you.

THIS DEVICE COMPLIES WITH PART 15 OF THE FCC RULES. OPERATION IS SUBJECT TO THE FOLLOWING TWO CONDITIONS:

(1) THIS DEVICE MAY NOT CAUSE HARMFUL INTERFERENCE, AND (2) THIS DEVICE MUST ACCEPT ANY INTERFERENCE RECEIVED, INCLUDING INTERFERENCE THAT MAY CAUSE UNDESIRED OPERATION.

CAN ICES-3 (B)/NMB-3(B)



PRODUCT WARRANTY

This Warranty is applicable only to the original purchaser, is non-transferable and applies only to "VTech" products or parts. This product is covered by a 3-month Warranty from the original purchase date, under normal use and service.

against defective workmanship and materials. This Warranty does not apply to (a) consumable parts, such as batteries; (b) cosmetic damage, including but not limited to scratches and dents; (c) damage caused by use with non-VTech products; (d) damage caused by accident, misuse, unreasonable use, immersion in water, neglect, abuse, battery leakage, or improper installation, improper service, or other external causes; (e) damage caused by operating the product outside the permitted or intended uses described by VTech in the owner's manual; (f) a product or part that has been modified (g) defects caused by normal wear and tear or otherwise due to the normal aging of the product; or (h) if any VTech serial number has been removed or defaced.

Prior to returning a product for any reason, please notify the VTech Consumer Services Department, by sending an email to vtechkids@vtechkids.com or calling 1-800-521-2010. If the service representative is unable to resolve the issue, you will be provided instructions on how to return the product and have it replaced under Warranty. Return of the product under Warranty must adhere to the following rules:

If VTech believes that there may be a defect in the materials or workmanship of the product and can confirm the purchase date and location of the product, we will at our discretion replace the product with a new unit or product of comparable value. A replacement product or parts assumes the remaining Warranty of the original product or 30 days from the date of replacement, whichever provides longer coverage.

THIS WARRANTY AND THE REMEDIES SET FORTH ABOVE ARE EXCLUSIVE AND IN LIEU OF ALL OTHER WARRANTIES, REMEDIES AND CONDITIONS, WHETHER ORAL, WRITTEN, STATUTORY, EXPRESS OR IMPLIED. IF VTECH CANNOT LAWFULLY DISCLAIM STATUTORY OR IMPLIED WARRANTIES THEN TO THE EXTENT PERMITTED BY LAW, ALL SUCH WARRANTIES SHALL BE LIMITED TO THE DURATION OF THE EXPRESS WARRANTY AND TO THE REPLACEMENT SERVICE AS DETERMINED BY VTECH IN ITS SOLE DISCRETION.

To the extent permitted by law, VTech will not be responsible for direct, special, incidental or consequential damages resulting from any breach of Warranty.

This Warranty is not intended to persons or entities outside the United States of America. Any disputes resulting from this Warranty shall be subject to the final and conclusive determination of VTech.